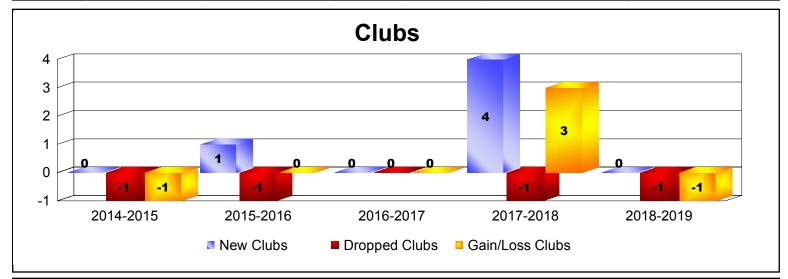
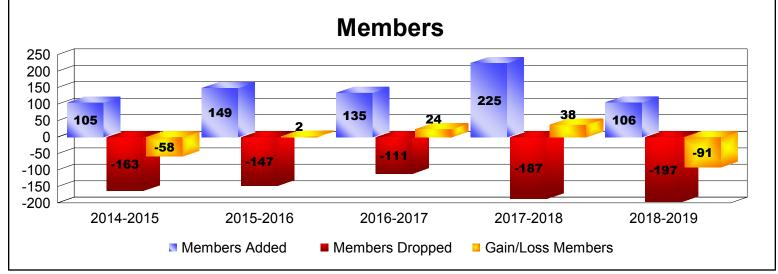
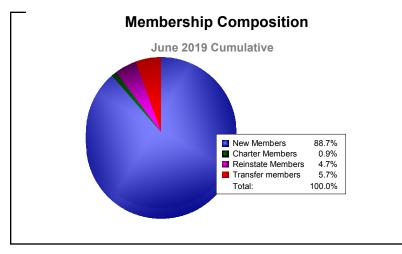
District 23 A

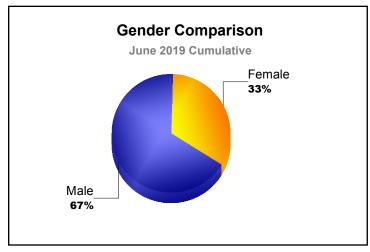
As of June 2019 Cumulative

Year	New Clubs	Dropped Clubs	Gain/ Loss Clubs	New Members	Charter Members	Reinstate Members	Transfer Members	Total Member Added	Total Members Dropped	Gain/ Loss Members
2014-2015	0	-1	-1	91	1	9	4	105	-163	-58
2015-2016	1	-1	0	97	21	3	28	149	-147	2
2016-2017	0	0	0	124	1	4	6	135	-111	24
2017-2018	4	-1	3	139	77	5	4	225	-187	38
2018-2019	0	-1	-1	94	1	5	6	106	-197	-91
Average	1	-1	0	109	20	5	10	144	-161	-17









MBR0065 Page 1 of 1 10/3/2019 3:07:06PM